





Tilapia health: quo vadis?

1-3 December 2021

Tilapia farming: prospects of the future



Kevin FITZSIMMONS, Ph.D.

University of Arizona
World Aquaculture Society (Past-President)

kevfitz@ag.Arizona.edu









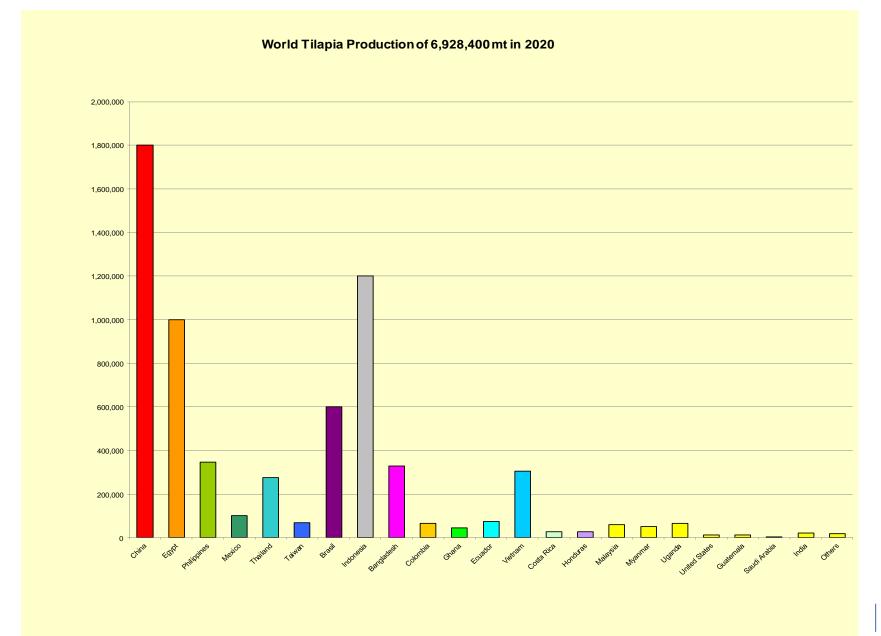
TILAPIA PRODUCTION CONTINUES TO EXPAND

- Tilapia statistics reported from +120 countries
- China is world's largest producer, consumer, and exporter
- Indonesia, Egypt, Brazil, Bangladesh, Philippines, Thailand, Vietnam are all major producers















REGIONS OF RAPID PRODUCTION GROWTH

- Indonesia cage culture, polycultures, rice culture
- Egypt cage and pond culture, Chinese investment with vertical integration
- Bangladesh government support and private sector investment
- Brazil water, environment, investment and human capital
- Philippines strong domestic markets, technology development
- Vietnam rapid intensification, government support
- India lots of available water, labor, land, feed, government regulations in place
- Malaysia strong government and private investment
- Myanmar private sector investment, GIFT introduced

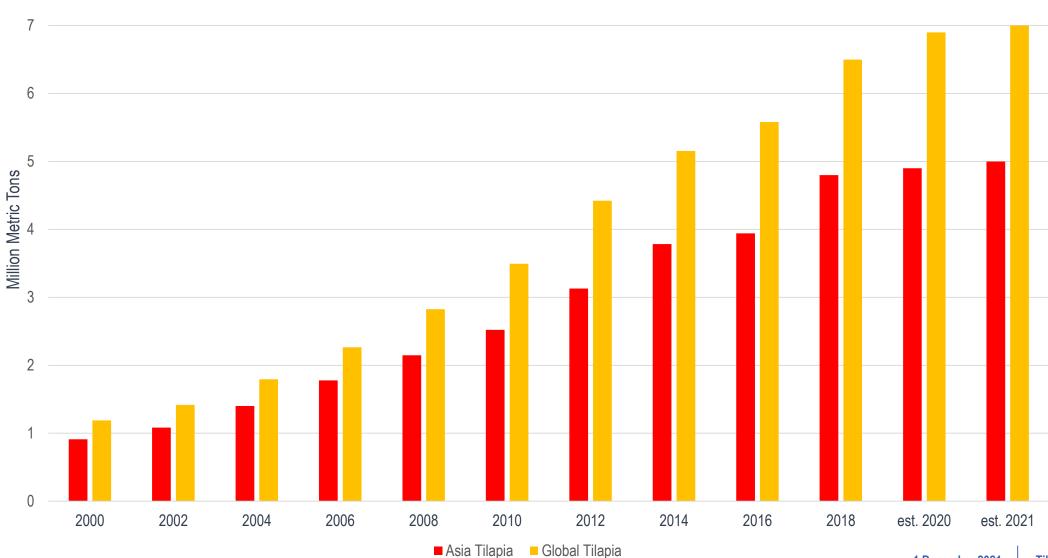






TILAPIA PRODUCTION IN ASIA AND GLOBAL



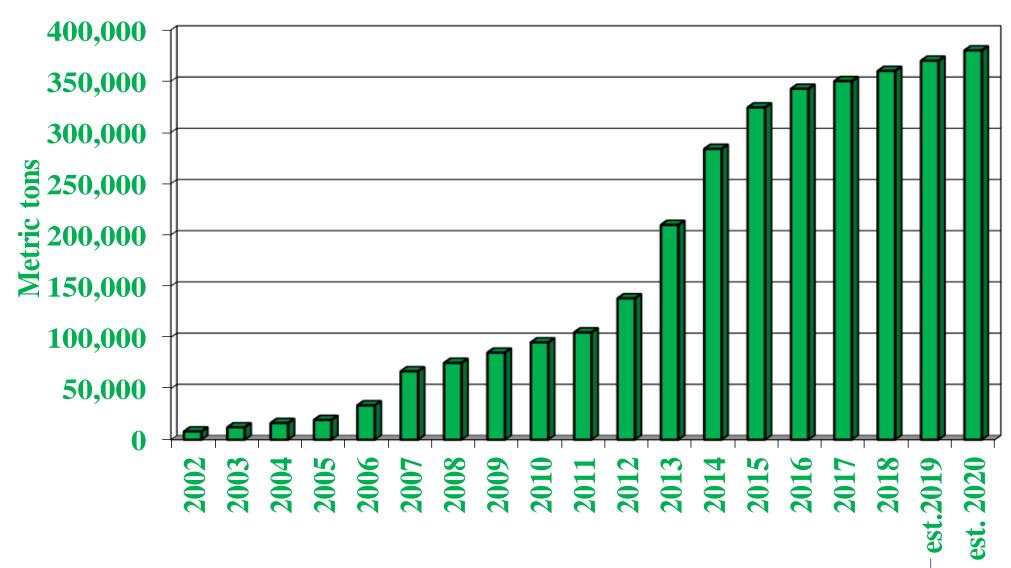








BANGLADESH TILAPIA AQUACULTURE

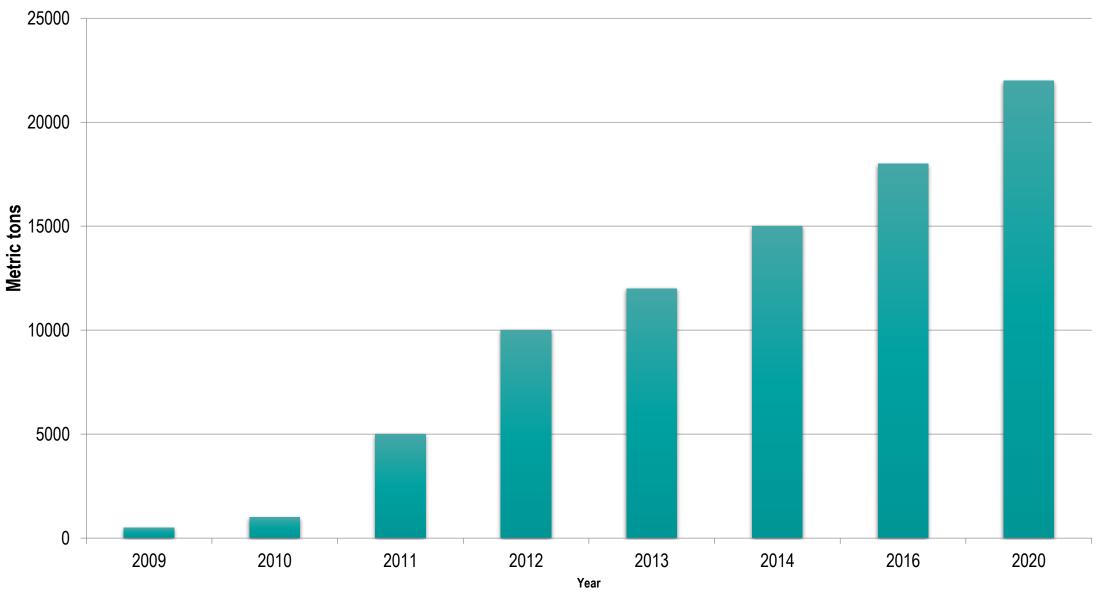








TILAPIA PRODUCTION IN INDIA

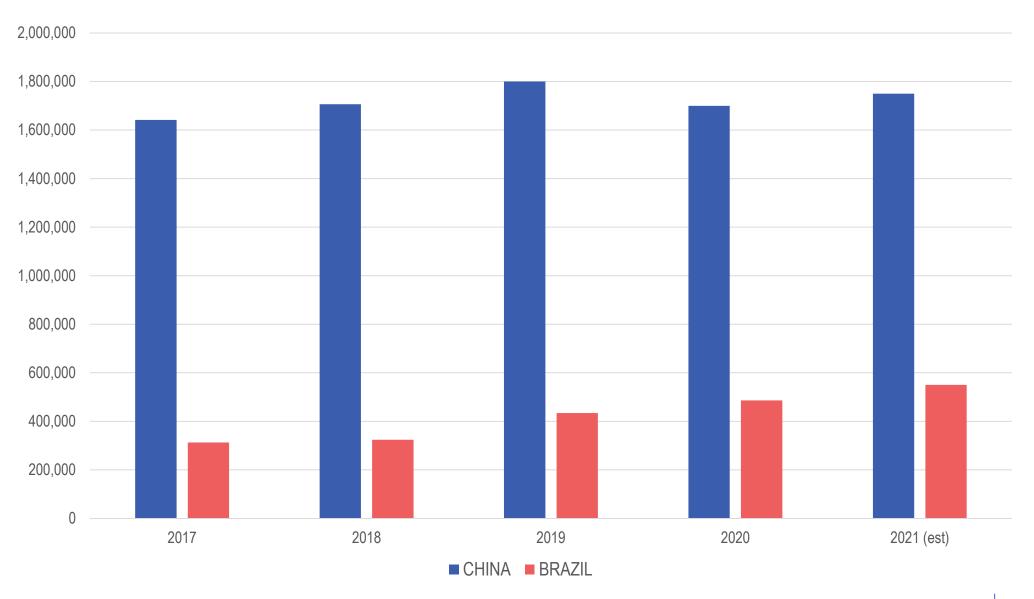








CHINA AND BRAZIL TILAPIA PRODUCTION









FUTURE OF CHINA AND BRAZIL TILAPIA PRODUCTION

China production stagnating

China cost of production rising quickly,

China, US market with 25% tariff,

China, domestic market growing,

China, production mostly in sub-tropical south

China, probably near max production

Brazil production increasing

Brazil cost of production rising slowly

Brazil, US market with 0% tariff

Brazil, domestic market growing

Brazil, most of country with ideal conditions

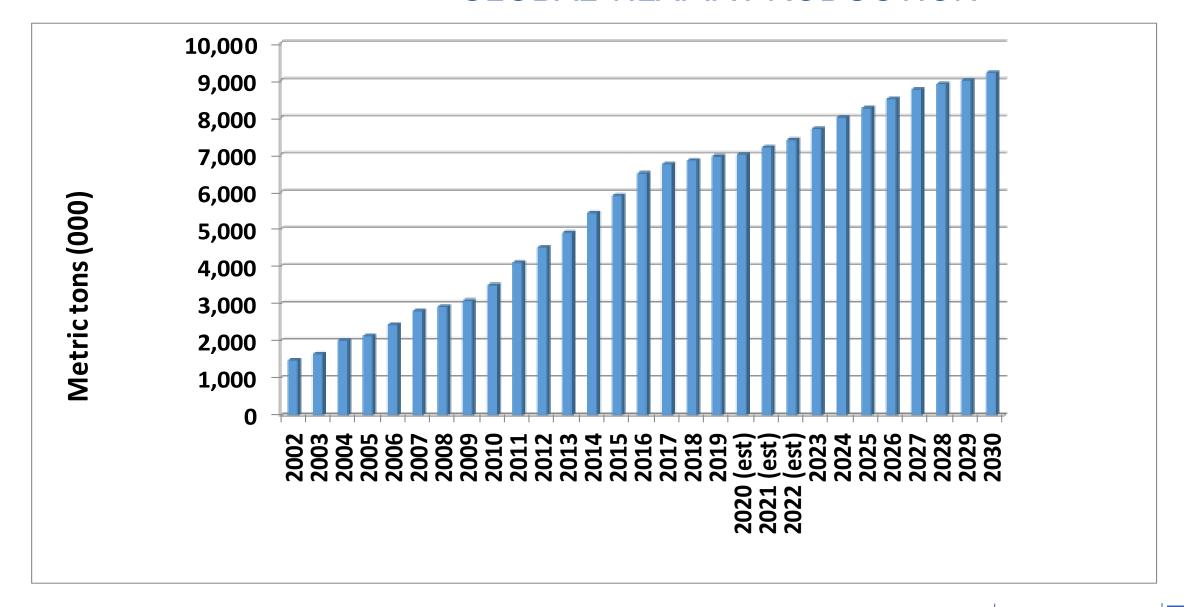
Brazil, only country that could exceed China







GLOBAL TILAPIA PRODUCTION



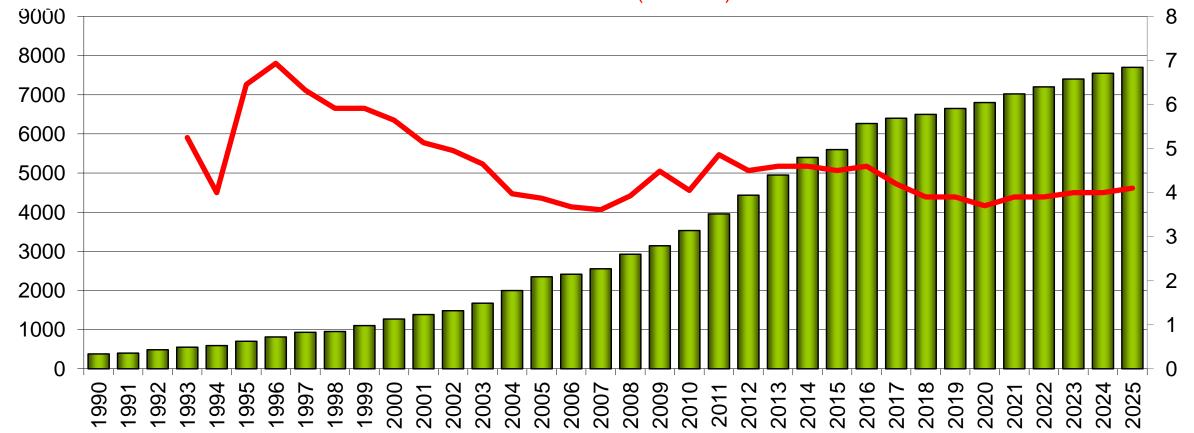






GLOBAL SUPPLY AND DEMAND FOR TILAPIA PRODUCTS

REAL PRICE (USD/KG)









GLOBAL AQUACULTURE TILAPIA FARMGATE SALES US \$

- 2000 sales =US \$ 1,615,375,000
- **2005** sales = \$ 2,260,850,000
- **2010** sales = \$6,215,177,000
- 2015 sales = \$ 10,916,427,000
- 2019 sales = \$ 12,346,844,000
- 2030 sales > \$ 25,000,000,000







MORE MARKETING OF LIVE FISH









FROZEN TILAPIA FILLETS













READY COOK **TILAPIA MEALS**









VALUE ADDED SMOKED TILAPIA















TILAPIA AND FOOD SERVICE

- On almost all cruise ships
- Starting to appear on airlines
- Increasingly with schools, nursing homes, hospitals and prisons
- Several prisons have their own tilapia farms









TILAPIA FOR FAST FOOD

Tilapia in Long John Silver's

McDonald's and other fastfoods could double tilapia global demand

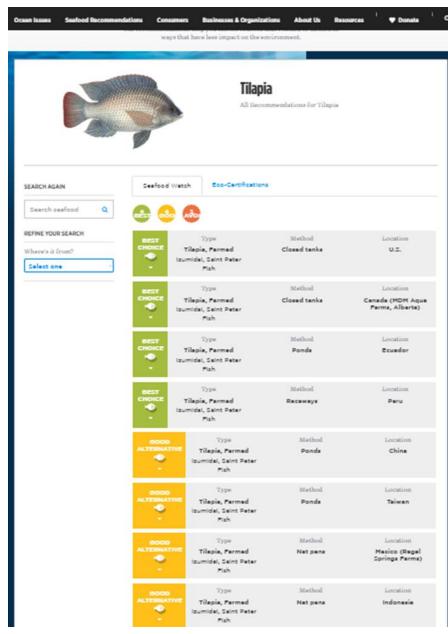








CERTIFICATIONS FOR TILAPIA PRODUCTS




- International consumers often request certification before purchasing
- Several certification programs are now available
- Aquaculture Stewardship Council
 Best Aquaculture Practices
 Global GAP (Good Aquaculture Practices)
 Seafood Watch

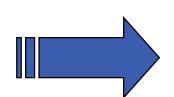






BYPRODUCTS - TILAPIA LEATHER

















TILAPIA SCALES FOR FLOWERS AND SKINS FOR SHOES










TILAPIA SKIN FURNITURE FROM BRAZIL









2022-2030 GLOBAL MARKET TRENDS FOR TILAPIA

- Increase in demand for all forms of tilapia
- Demand increase will be greatest for frozen fillets
- Demand increase will be significant for fresh fillets
- High profit margin for prepared meals assembled and packaged in producing countries
- In US and globally, tilapia consumption is still only two fish per capita per year. Lots of opportunity to replace one burger or one chicken dish per year.







TILAPIA ARE THE "CHICKENS" OF SEAFOOD

- Tilapia has long been called the aquatic chicken.
- Instead.....in future
- Maybe this will be called the "terrestrial tilapia"









Tilapia health: quo vadis?

1-3 December 2021

THANK YOU QUESTIONS?



Kevin FITZSIMMONS

kevfitz@ag.Arizona.edu

